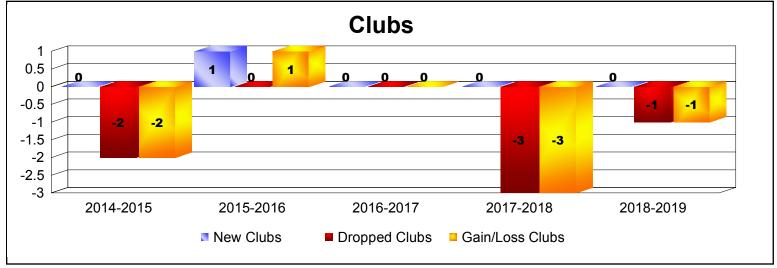
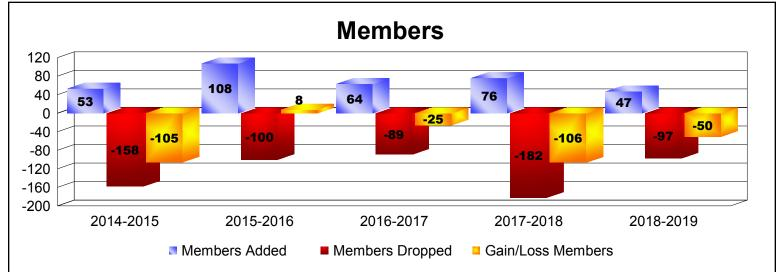
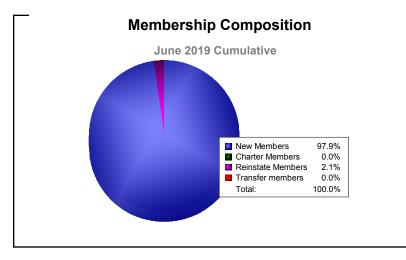
District 1 G

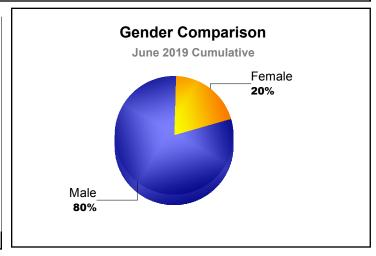
As of June 2019 Cumulative

Year	New Clubs	Dropped Clubs	Gain/ Loss Clubs	New Members	Charter Members	Reinstate Members	Transfer Members	Total Member Added	Total Members Dropped	Gain/ Loss Members
2014-2015	0	-2	-2	46	0	7	0	53	-158	-105
2015-2016	1	0	1	76	28	1	3	108	-100	8
2016-2017	0	0	0	60	0	1	3	64	-89	-25
2017-2018	0	-3	-3	71	1	1	3	76	-182	-106
2018-2019	0	-1	-1	46	0	1	0	47	-97	-50
Average	0	-1	-1	60	6	2	2	70	-125	-56









MBR0065 Page 1 of 1 10/3/2019 3:06:33PM